lucent_®

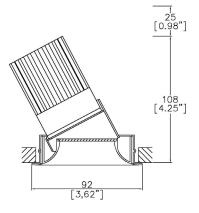


ProSpex Flare90 Accent

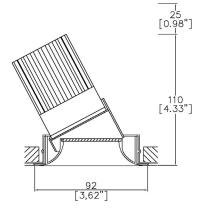


ТМ65.2	11kgCO2e
TM66	2.3 CEAM

92mm (3.62") overall diameter. 360° rotation. Up to 30° tilt. Available with standard trim kit or plaster-in kit for flush appearance. Family of matching products also available. Required depth height + 25mm^



933-FL-LED-65 + 9000-PBZ Cut-out 83mm Ø Trim kit



933-FL-LED-65 + 9000-PCZ Cut-out 83mm Ø Seamless flush appearance

LED Source	LED51TW	LED51TW
CCT range 5000K-2000K	@3000K	@ 3000K
Drive Current (max per channel)	700mA	700mA
Power inc Driver Max	15.1W	15.1W
Beam Angle	25°	35°
Delivered Lumens	622	707
Delivered Intensisty cd	2183	1328
Efficacy Im/w	41	47
Forward Volt (max per channel)	18.4V	18.4V
CRI	≥95 CRI	≥95 CRI


Apply these factors to 3000K for lumen output of other CCTs: $2000K \times 0.67 / 2700K \times 0.84 / 3500K \times 1.085 / 4000K \times 1.113 / 5000K \times 1.087 / 2000K \times 1.000K \times 1.000$

lucent_®

Project Ref:		Location Ref:
Fixture Ord	er Code: 933-FL-LED –	- 65
Fixture — 933-FL-LED	Flare90 Accent with LED51	
Finish — WH BK RAL* ABR1 ABZ1 PCH1 PNK1 PBR1	White RAL 9010 Black RAL 9005 Custom RAL Colour* Antique Brass Antique Bronze Polished Chrome Polished Nickel Polished Brass	
IP Rating — 65	IP65	
Installation Installation 9000-PBZ 9000-PCZ	Order Code: 	ce ppearance
LED Order	Code: LED51TW –	5020 –
LED – LED51TW	LED50 ONE Tuneable White	
CCT –	5000K - 2000K	
Beam –	25° 35°	
Driver Option Protocol – D6 D8 B	ONS: DALI Type 6** DALI Type 8** Bluetooth***	Emergency Options: Emergency E Maintained 3hr Emergency ED Maintained 3hr DALI Self Test ES Maintained 3hr Self Test

lucent

Finish selection



lucent

Technical Details

*Custom RAL code must be specified. Custom RAL colours can increase prices and lead times

Dimming. Whilst Lucent can offer the majority of its luminaires with various dimming options, it remains the responsibility of the specifier/installer to check and ensure compatibility of any control equipment used. Additional cabling may be required depending on the dimming protocol specified.

**DALI Type 6 requires two DALI addresses, one for CCT control the other for Intesisty control. DALI Type 8 is a single DALI Type 8 address for CCT and Intesisty control. Please check which control system is being used before specifying.

**Bluetooth (wireless) is the communication method. The exact dimming protocol must be confirmed to allow the selection of suitable drivers or bluetooth devices.

^ Depth indicated is the minimum recess depth for the luminaire with a remote mounted LED driver. Installing a driver through either the luminaire cut-out or installation kit may require additional recess depth, please refer to the relevant luminaire installation instructions for further details.Data correct at time of publishing

First Fix Requirement. Luminaire comprised of fixture body with ceiling trim and installation kit, which is to be fitted into the ceiling once finished. Ensure correct alignment of the installation kit before final assembly (see luminaire instllation instructions for details)

IP Rating. Tested from underside of the ceiling

Note that the picture of the finishes provided is for illustrative purposes only. The finishes may vary in colour, texture and appearance. Contact Lucent lighting Ltd for more information.

It is the policy of Lucent Lighting to continually review and improve its products and therefore reserve the right to change any details of product or withdraw specifications without prior notice.

Luminaires designed to comply with EN60598 and all other standards.

This specification sheet supersededs all previous versions.

All intellectual property rights pertaining to the product described above and to this document are owned by or licensed to Lucent Lighting Ltd.

We reserve the right to take whatever action is necessary to protect those intellectual property rights.

Please notify Lucent Lighting Ltd of any inaccuracies immediately. E&OE